disamitsu

Hisamitsu Pharmaceutical Co., Inc. Q1 FY02/2017 Results

This presentation material contains information that constitutes forwardlooking statements. Such forward-looking statements are not guarantees of future performance and involve risks and uncertainties, and actual results may differ from those in the forward-looking statements as a result of various factors including changes in material circumstances.

Hisamitsu Pharmaceutical Co., Inc. Jul. 8th, 2016

Care of People Around the World with Patch

Agenda

1. Looking back on the Q1 FY02/2017

2. Consolidated PL

3. Influence of the currency exchange

4. Non Consolidated PL

5. Noven PL

6. Sales results by product

7. Trends of Second-generation non-steroidal anti-inflammatory patch in Japan

8. R&D Pipeline

Additional data

Care of People Around the World with Patch

1. Looking back on the Q1 FY02/2017

Domestic / Ethical products	Termination of joint marketing of NEOXY $_{\ensuremath{\mathfrak{B}}}$ Tape 73.5mg , a transdermal overactive bladder treatment medication
Domestic / OTC products	Launch of Feitas _® Ζα DICSAS _® , Feitas _® Ζα DICSAS _® (large size) Launch of NobiNobi® Salonship® F
Others	2016 the award for Minister of Education, Culture, Sports, Science and Technology commendation "Technology prize(Development section)" "Hisamitsu Springs" 2015–16 season V•Premium League(for women) ranked at 1st



Care of People Around the World with Patch

disamitsu

3

2. Consolidated PL (1) - Comparison with the previous period performance -

	Actual performance for FY02/16 (Q1)	Actual performance for FY02/17 (Q)	Change	Percentage Change
Net sales	39,680	38,153	-1,527	-3.8%
CoGS	14,512	13,539	-973	-6.7%
as a % of sales	36.6%	35.5%		
SG&A costs	19,430	18,870	-560	-2.9%
Sales promotion costs	4,047	3,393	-654	-16.2%
Advertising costs	3,581	3,236	-345	-9.6%
R&D spending	3,421	4,093	+672	+19.6%
Others	8,379	8,148	-231	-2.8%
Operating profits	5,737	5,744	+7	+0.1%
Recurring profits	5,663	5,561	-102	-1.8%
Net profits	3,535	4,529	+994	+28.1%

Unit:¥ million

Care of People Around the World with Patch

disamitsu

2. Consolidated PL (2) - Summary of Profit and Loss -

				Unit:¥ million
	Actual performance for FY02/16 (Q1)	Actual performance for FY02/17 (Q1)	Change	Main factor
Net sales	39,680	38,153	-1,527	
Hisamitsu (Non consolidated)	28,867	28,436	-431	•Decrease in sales of Rx Business(1Q). •Increase in sales of OTC Business.
Noven	7,871	6,606	-1,265	•Decrease in sales of major products. •Influence of the currency exchange.
Others *	2,942	3,111	+169	
CoGS	14,512	13,539	-973	•Decrease in Net sales.
as a % of sales	36.6%	35.5%	-	 Change of Noven's sales composition ratio.
SG&A costs	19,430	18,870	-560	 Increase in R&D spending of Hisamitsu. Decrease in Sales promotion and Advertising costs of Noven.
Operating profits	5,737	5,744	+7	
Non-operating balance	-75	-182	-107	
Recurring profits	5,663	5,561	-102	
Extraordinary balance	-24	1,297	+1,321	•Termination of joint marketing contract .
Net profits	3,535	4,529	+994	

* "Others" includes consolidated adjustment. 5

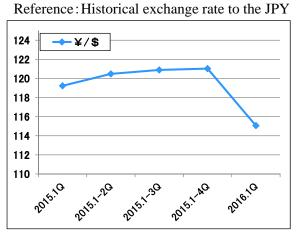
Care of People Around the World with Patch

3. Influence of the currency exchange

disamitsu

<Consolidated PL, FY02/2017 currency effects (YoY) >

(Unit: ¥ million)	1 yen appreciation of the yen against the dollar, currency effects
Net sales	▲275
CoGS	+85
SG&A costs	+150
Operating profits	▲ 40



<currency exchange>

Actual/Forecast	Q1	Q1	Forecast
rate	FY02/2016	FY02/2017	FY02/2017
¥/\$	¥119.23	¥115.06	¥115.00

4. Non Consolidated PL - Comparison with the previous period performance -

				Un
	Actual performance for FY02/16 (Q1)	Actual performance for FY02/17 (Q1)	Change	Percentage Change
Net sales	28,867	28,436	-431	-1.5%
Rx Business	20,753	19,130	-1,623	-7.8%
OTC Business	6,289	7,549	+1,260	+20.0%
Intl Business	1,824	1,755	-69	-3.8%
C₀GS	9,627	9,943	+316	+3.3%
as a % of sales	33.3%	35.0%	_	_
SG&A costs	13,544	13,893	+349	+2.6%
Sales promotion costs	2,578	2,411	-167	-6.5%
Advertising costs	2,736	2,856	+120	+4.4%
R&D spending	2,555	3,169	+614	+24.0%
Others	5,674	5,456	-218	-3.8%
Operating profits	5,695	4,598	-1,097	-19.3%
Recurring profits	6,108	4,656	-1,452	-23.8%
Net profits	4,069	4,195	+126	+3.1%

7

Care of People Around the World with Patch

Alsamitsu

5. Noven PL - Comparison with the previous period performance -

			Unit:¥ milli	
Actual performance for FY02/16 (Q1)		Change	Percentage Change	
7,871	6,606	-1,265	-16.1%	
5,687	5,354	-333	-5.9%	
2,183	1,252	-931	-42.6%	
3,755	2,704	-1,051	-28.0%	
47.7%	40.9%	_		
4,329	3,416	-913	-21.1%	
817	555	-262	-32.1%	
525	11	-514	-97.9%	
868	922	+54	+6.2%	
2,118	1,926	-192	-9.1%	
-213	485	+698	_	
7	10	+3	+42.9%	
-205	496	+701	_	
-127	347	+474	_	
¥110.23	¥115.06			
	performance for FY02/16 (Q1) 7,871 5,687 2,183 3,755 47.7% 4,329 817 525 868 2,118 −213 7 −205	performance for FY02/16 (Q1) performance for FY02/17 (Q1) 7,871 for G,600 5,687 5,354 2,183 1,252 3,755 2,704 47.7% 40.9% 4,329 3,416 817 555 11 868 922 11 868 922 2,118 1,926 -213 485 7 10 -205 496 -127 347	performance for FY02/16 (Q1) performance for FY02/17 (Q1) Change 7,871 6,606 -1,265 5,687 5,354 -333 2,183 1,252 -931 3,755 2,704 -1,051 47.7% 40.9% - 4329 3,416 -913 817 555 -262 525 11 -514 868 922 +54 2,118 1,926 -192 -213 485 +698 7 10 +3 -205 496 +701 -127 347 +474	

* Results before consolidated adjustment.

Unit:¥ million

		ial performa FY02/16 (0		Actual performance for FY02/17 (Q1)		
	Total	Total Japan Overseas			Japan	Overseas
Rx Business	28,682	20,753	7,928	25,824	19,130	6,694
New products	2,255	2,255	-	1,808	1,808	_
Fentos _® Tape	1,462	1,462	-	919	919	-
Norspan _® Tape	523	523	-	572	572	-
Neoxy _® Tape	224	224	-	269	269	-
Abstral [®]	45	45	-	46	46	-
Mohrus _® products+Others	18,631	18,497	133	17,461	17,322	138
Mohrus _® Tape	15,549	15,525	23	13,944	13,914	29
Mohrus _® Pap	1,307	1,307	-	1,760	1,760	-
Others	1,773	1,664	109	1,757	1,647	109
Noven Women's Health	5,687	-	5,687	5,354	-	5,354
Minivelle®	2,433	-	2,433	2,694	-	2,694
Vivelle-Dot [®] prodcts	1,597	-	1,597	847	-	847
CombiPatch [®] prodcts	1,218	-	1,218	1,326	-	1,326
Brisdelle®	437	-	437	486	-	486
Noven Others	2,107	-	2,107	1,200	-	1,200
Daytrana®	1,955	-	1,955	1,015	-	1,015
Others of Noven products	152	-	152	184	-	184

6. Sales results by product (1) - Rx Business -

9

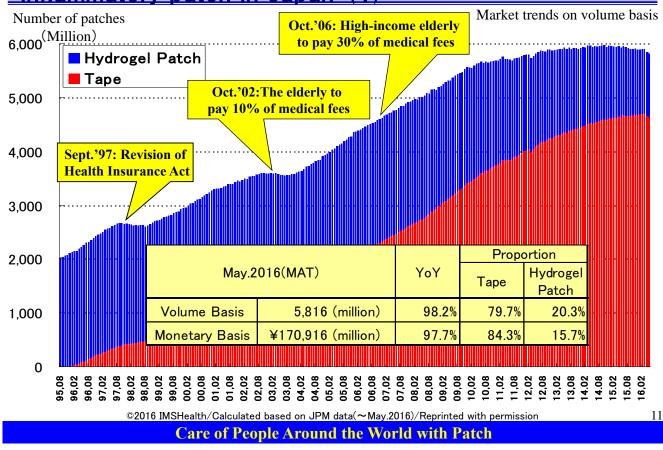
Care of People Around the World with Patch

Alsamitsu

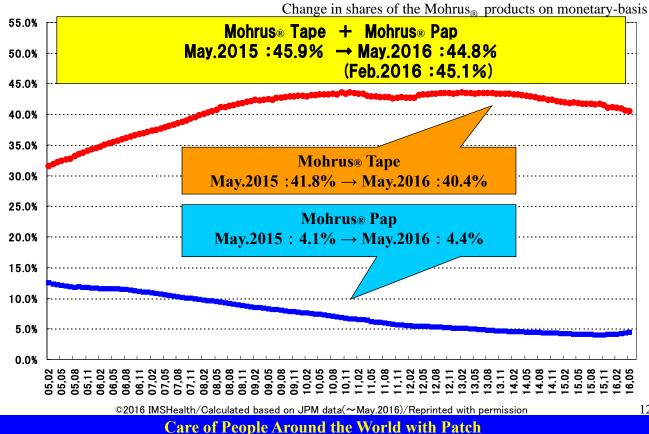
6. Sales results by product (2) - OTC Business -

					Unit	:¥ million	
		Actual performance for FY02/16 (Q1)			Actual performance for FY02/17 (Q1)		
	Total	Japan	Overseas	Total	Japan	Overseas	
OTC Business	10,205	6,289	3,915	11,517	7,549	3,967	
Salonpas _® products	5,106	2,024	3,082	5,674	2,436	3,238	
Salonsip _® products	1,179	764	414	1,220	848	372	
$Air_{\scriptscriptstyle{\mathbb{R}}} Salonpas_{\scriptscriptstyle{\mathbb{R}}} products$	501	363	137	539	380	159	
Feitas _® products	1,066	1,066	_	1,399	1,399	_	
Butenalock _® products	1,013	1,013	_	1,001	1,001	_	
Allegra [®] FX	657	657	_	1,038	1,038	_	
Others	680	399	281	642	445	197	

7. Trends of second-generation non-steroidal antilisamitsu inflammatory patch in Japan (1)



7. Trends of second-generation non-steroidal antilisamitsu inflammatory patch in Japan (2)



8. R&D Pipeline

	Stage	Theme	Target	Dosage Form	Characteristics	Next Step
1	Filed (ANDA)	HP-1010	USA	Adhesive skin patch	Relief of pain associated with post-herpetic neuralgia	To be approved in FY16
2	Filed (ANDA)	HP-1030	USA	Adhesive skin patch	Alzheimer's disease	No disclosure
3	Phase3	HP-3000	JPN	Adhesive skin patch	Parkinson's disease	To be filed in FY18
4	Phase3	HP-3060	JPN	Adhesive skin patch	Allergic rhinitis	To be filed in FY16
5	Phase2/3	HP-3150	JPN	Adhesive skin patch	Cancer pain	To be filed in FY16
6	Phase3 being prepared	HP-3070	USA	Adhesive skin patch	Schizophrenia	Phase3 in FY16
7	Phase3 being prepared	ATS	USA	Adhesive skin patch	Attention Deficit Hyperactivity Disorder (ADHD)	Phase3 in FY16
8	Phase3 being prepared	HP-3000	JPN	Adhesive skin patch	Idiopathic restless legs syndrome	Phase3 in FY18
9	Phase2	HP-3150	JPN	Adhesive skin patch	Lowback pain	Phase3 in FY17

13

Care of People Around the World with Patch

Aisamitsu

Improving Quality of Life Around the World

Q1 FY02/2017 Results

Jul. 8th, 2016 Hisamitsu Pharmaceutical Co., Inc.

Additional data

Care of People Around the World with Patch

disamitsu

$Noven \ PL$ - Performance comparison with the previous period -

			U	nit:\$ thousa
	Actual performance for FY02/16 (Q1)	Actual performance for FY02/17 (Q1)	Change	Percentage Change
Net sales *	66,018	57,418	-8,600	-13.0%
Noven Women's Health	47,702	46,533	-1,168	-2.5%
Noven Others	18,315	10,884	-7,431	-40.6%
CoGS	31,494	23,508	-7,986	-25.4%
as a % of sales	47.7%	40.9%	_	_
SG&A costs	36,311	29,691	-6,620	-18.2%
Sales promotion costs	6,853	4,832	-2,021	-29.5%
Advertising costs	4,407	101	-4,305	-97.7%
R&D spending	7,280	8,013	+732	+10.1%
Others	17,770	16,743	-1,026	-5.8%
Operating profits	-1,787	4,218	+6,006	-
Nonoperating balance	59	94	+35	+58.5%
Pretax profits	-1,727	4,313	+6,041	_
Net profits	-1,070	3,019	+4,090	-

* Results before consolidated adjustment. 16

Care of People Around the World with Patch

disamitsu

Sales results by product (1)

Performance comparison with the previous period

Unit:¥ million

	Change			Percentage Change			
	Total	Total Japan Overseas			Japan	Overseas	
Rx Business	-2,857	-1,622	-1,234	-10.0%	-7.8%	-15.6%	
New products	-446	-446	-	-19.8%	-19.8%	_	
Fentos _® Tape	-542	-542	_	-37.1%	-37.1%	_	
Norspan _® Tape	+49	+49	_	+9.5%	+9.5%	_	
Neoxy _® Tape	+44	+44	_	+20.0%	+20.0%	_	
Abstral®	+1	+1	-	+2.4%	+2.4%	_	
Mohrus _® products+Others	-1,169	-1,175	+5	-6.3%	-6.4%	+4.1%	
Mohrus _® Tape	-1,605	-1,610	+5	-10.3%	-10.4%	+22.7%	
Mohrus _® Pap	+452	+452	-	+34.6%	+34.6%	-	
Others	-16	-16	+0	-0.9%	-1.0%	+0.1%	
Noven Women's Health	-333	-	-333	-5.9%	-	-5.9%	
Minivelle®	+260	-	+260	+10.7%	-	+10.7%	
Vivelle-Dot [®] products	-750	-	-750	-47.0%	-	-47.0%	
CombiPatch [®] products	+107	-	+107	+8.9%	-	+8.9%	
Brisdelle®	+48	-	+48	+11.0%	-	+11.0%	
Noven Others	-907	-	-907	-43.0%	-	-43.0%	
Daytrana®	-939	-	-939	-48.0%	-	-48.0%	
Others	+32	-	+32	+21.1%	-	+21.1%	

Rx Business /

17

Care of People Around the World with Patch

disamitsu

Sales results by product (2)

OTC Business & Others / Performance comparison with the previous period

Unit:¥ million

	Change			Percentage Change		
	Total	Japan	Overseas	Total	Japan	Overseas
OTC Business & Others	+1,312	+1,260	+52	+12.9%	+20.0%	+1.3%
Salonpas _® products	+568	+412	+156	+11.1%	+20.4%	+5.1%
Salonsip _® products	+40	+83	-42	+3.5%	+10.9%	-10.1%
Air _® Salonpas _® products	+38	+17	+21	+7.7%	+4.8%	+15.5%
Feitas _® products	+332	+332	_	+31.2%	+31.2%	_
Butenalock _® products	-12	-12	_	-1.2%	-1.2%	_
Allegra _® FX	+381	+381	_	+58.0%	+58.0%	_
Others	-37	+46	-83	-5.5%	+11.6%	-29.7%