Hisamitsu Pharmaceutical Co., Inc. Q2 FY02/2017 Results

This presentation material contains information that constitutes forwardlooking statements. Such forward-looking statements are not guarantees of future performance and involve risks and uncertainties, and actual results may differ from those in the forward-looking statements as a result of various factors including changes in material circumstances.

Hisamitsu Pharmaceutical Co., Inc. Oct. 11th, 2016

Care of People Around the World with Patch

Agenda

1. Looking back on the Q2 FY02/2017

2. Summary of Financial Results for 1H FY02/2017

3. Assignment of rights for "Brisdelle®" and "Pexeva®"

4. Consolidated PL

5. Non Consolidated PL

6. Noven PL

7. Sales results by product

8. Trends of Second-generation non-steroidal anti-inflammatory patch in Japan

9. R&D Pipeline

Additional data

1. Looking back on the Q2 FY02/2017

Domestic / Ethical products	 HP-3060 (a transdermal system for treatment of allergic rhinitis) Completion of Phase II Clinical Study in Japan HP-3150 (an analgesic transdermal drug containing NSAIDs) Completion of Phase II Clinical Study in Japan for Lower Back Pain HP-3150 (an analgesic transdermal drug containing NSAIDs) Completion of Phase II Clinical Study in Japan for Lower Back Pain
US 🖍 Noven	 Assignment of rights of approval for manufacture and commercialization for Brisdelle[®] and Pexeva[®] HP-3070 (a transdermal drug for the treatment of Schizophrenia) Commencement of Phase III Clinical Study in the US

3

Care of People Around the World with Patch

2. Summary of Financial Results for 1H FY02/2017

Consolidated Unit:¥ million											
		1H FY02/	FY02,	/2017							
	Forecast	Actual	Change		Forecast	Progress rate					
Net sales	79,800	74,447	-5,353	-6.7%	155,000	48.0%					
Operating profits	11,600	12,875	+1,275	+11.0%	28,000	46.0%					
Recurring profits	12,200	12,554	+354	+2.9%	29,000	43.3%					
Net profits	8,700	9,286	+586	+6.7%	19,400	47.9%					

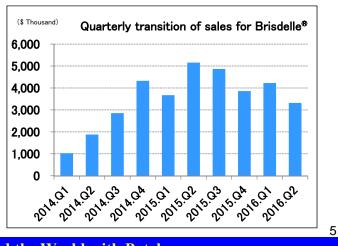
3. Assignment of rights for Brisdelle® and Pexeva®

As of July 25, the right of approval for manufacture and commercialization for Brisdelle[®] and Pexeva[®] were assigned to Sebela International Limited.

[Reason for the assignment] To concentrate the business resource in transdermal drugs, as part of the business remodeling of Noven Pharmaceuticals, Inc.

<Brisdelle[®]> Non-hormonal oral drug for treatment of moderate to severe vasomotor symptoms (VMS) associated with menopause

<Pexeva®> Oral antidepressant drug



Care of People Around the World with Patch

disamitsu

4. Consolidated PL (1) - Comparison with the previous period performance -

				Unit:	≰ million
	Actual performance for FY02/16 (Q2)	Actual performance for FY02/17 (Q2)	Percentage Change	Earnings forecast for FY02/17 (Q1-Q2) *	Progress rate
Net sales	82,428	74,447	-9.7%	79,800	93.3%
CoGS	29,268	26,193	-10.5%	28,900	90.6%
as a % of sales	35.5%	35.2%	_	36.2%	-
SG&A costs	38,650	35,378	-8.5%	39,300	90.0%
Sales promotion costs	8,412	6,865	-18.4%	7,900	86.9%
Advertising costs	6,216	5,351	-13.9%	6,400	83.6%
R&D spending	6,908	7,791	+12.8%	8,800	88.5%
Others	17,112	15,370	-10.2%	16,200	94.9%
Operating profits	14,509	12,875	-11.3%	11,600	111.0%
Recurring profits	14,622	12,554	-14.1%	12,200	102.9%
Net profits	9,376	9,286	-1.0%	8,700	106.7%

* As of Apr 8, 2016

4. Consolidated PL (2) - Summary of Profit and Loss -

				Unit:¥ million						
	Actual performance for FY02/16 (Q2)	Actual performance for FY02/17 (Q2)	Change	Main factor						
Net sales	82,428	74,447	-7,981							
Hisamitsu (Non consolidated)	60,857	56,076	-4,781	•Decrease in sales of Rx Business. •Increase in sales of OTC Business.						
Noven	15,723	12,608	-3,115	•Decrease in sales of major products. •Influence of the currency exchange.						
Others *	5,848	5,763	-85							
C₀GS	29,268	26,193	-3,075	•Decrease in Net sales.						
as a % of sales	35.5%	35.2%	-	•Change of Noven's sales composition ratio.						
SG&A costs	38,650	35,378	-3,272	 Increase in R&D spending of Hisamitsu/Noven. Decrease in Sales promotion costs of Hisamitsu/Noven. Decrease in Advertising costs of Hisamitsu/Noven. 						
Operating profits	14,509	12,875	-1,634							
Non-operating balance	114	-320	-434	•Increase in foreign exchange losses.						
Recurring profits	14,622	12,554	-2,068							
Extraordinary balance	-23	1,257	+1,280	•Termination of joint marketing contract .						
Net profits	9,376	9,286	-90							
	* "Others" includes consolidated adjustment. 7									

Care of People Around the World with Patch

Aisamitsu

5. Non Consolidated PL - Comparison with the previous period performance -

Actual				
performance for FY02/16 (Q2)	Actual performance for FY02/17 (Q2)	Percentage Change	Earnings forecast for FY02/17 (Q1-Q2) *	Progress rate
60,857	56,076	-7.9%	60,200	93.1%
44,428	38,469	-13.4%	43,000	89.5%
12,107	13,314	+10.0%	12,600	105.7%
4,321	4,292	-0.7%	4,600	93.3%
20,088	19,332	-3.8%	21,000	92.1%
33.0%	34.5%	_	34.9%	_
27,035	26,458	-2.1%	28,700	92.2%
5,546	5,187	-6.5%	6,000	86.5%
4,836	4,612	-4.6%	5,300	87.0%
5,086	5,855	+15.1%	6,000	97.6%
11,565	10,803	-6.6%	11,400	94.8%
13,734	10,284	-25.1%	10,500	97.9%
14,324	10,268	-28.3%	11,200	91.7%
9,447	8,134	-13.9%	8,400	96.8%
	(Q2) 60,857 44,428 12,107 4,321 20,088 33.0% 27,035 5,546 4,836 5,086 11,565 13,734 14,324	(Q2)(Q2)60,85756,07644,42838,46912,10713,3144,3214,29220,08819,33233.0%34.5%27,03526,4585,5465,1874,8364,6125,0865,85511,56510,80313,73410,28414,32410,268	(Q2)(Q2)60,85756,076-7.9%44,42838,469-13.4%12,10713,314+10.0%4,3214,292-0.7%20,08819,332-3.8%33.0%34.5%-27,03526,458-2.1%5,5465,187-6.5%4,8364,612-4.6%5,0865,855+15.1%11,56510,803-6.6%13,73410,284-28.3%	Tor PY02/16Tor PY02/17Change(Q1-Q2) *60,85756,076-7.9%60,20044,42838,469-13.4%43,00012,10713,314+10.0%12,6004,3214,292-0.7%4,60020,08819,332-3.8%21,00033.0%34.5%-34.9%27,03526,458-2.1%28,7005,5465,187-6.5%6,0004,8364,612-4.6%5,3005,0865,855+15.1%6,00011,56510,803-6.6%11,40013,73410,284-25.1%10,50014,32410,268-28.3%11,200

Alsamitsu

6. Noven PL - Comparison with the previous period performance -

				Un	it:¥ millioi			
	Actual performance for FY02/16 (Q2)	Actual performance for FY02/17 (Q2)	Percentage Change	Earnings forecast for FY02/17 (Q1-Q2) *1	Progress rate			
Net sales ^{*2}	15,723	12,608	-19.8%	13,000	97.0%			
Noven Women's Health	11,559	10,437	-9.7%	11,400	91.6%			
Noven Others	4,164	2,171	-47.9%	1,600	135.7%			
CoGS	7,117	5,255	-26.2%	5,200	101.1%			
as a % of sales	45.3%	41.7%	-	40.0%	-			
SG&A costs	8,385	5,970	-28.8%	6,900	86.5%			
Sales promotion costs	1,754	806	-54.0%	900	89.7%			
Advertising costs	560	12	-97.9%	0	-			
R&D spending	1,826	1,934	+5.9%	2,800	69.1%			
Others	4,242	3,216	-24.2%	3,200	100.5%			
Operating profits	220	1,382	+528.2%	900	153.6%			
Nonoperating balance	31	25	-19.4%	0	-			
Pretax profits	252	1,407	+458%	900	156.4%			
Net profits	156	985	+531.4%	500	197.0%			
Exchange rate (¥/USD)	120.48円	111.46円		¥115.00				
		*1 As of Apr 8, 201	6 *2 Resul	ts before consolidated a	djustment. 9			
Care of People Around the World with Patch								

Alsamitsu

7. Sales results by product (1) - Rx Business -

Unit:¥ million

		al performa		Actual performance		
	for	FY02/16 (0	22)	for	FY02/17 (0	22)
	Total	Japan	Overseas	Total	Japan	Overseas
Rx Business	60,439	44,428	16,011	51,451	38,469	12,982
New products	4,493	4,493	-	4,301	4,301	-
$Fentos_{\scriptscriptstyle{ extsf{B}}}$ Tape	2,778	2,778	-	2,302	2,302	_
Norspan _® Tape	1,145	1,145	_	1,153	1,153	_
Neoxy _® Tape	471	471	_	752	752	_
Abstral [®]	98	98	_	94	94	_
Mohrus _® products+Others	40,385	39,934	450	34,643	34,167	476
Mohrus _® Tape	33,563	33,514	48	27,388	27,328	59
Mohrus _® Pap	2,885	2,885	_	3,628	3,628	_
Others	3,937	3,535	401	3,626	3,210	416
Noven Women's Health	11,559	_	11,559	10,437	-	10,437
Minivelle®	5,220	-	5,220	5,300	-	5,300
Vivelle-Dot [®] prodcts	2,792	-	2,792	2,063	-	2,063
CombiPatch [®] prodcts	2,482	-	2,482	2,233	-	2,233
Brisdelle [®]	1,063	-	1,063	841	-	841
Noven Others	4,001	-	4,001	2,068	_	2,068
Daytrana [®]	3,694	-	3,694	1,825	_	1,825
Others of Noven products	307	_	307	242	_	242

Care of People Around the World with Patch

10

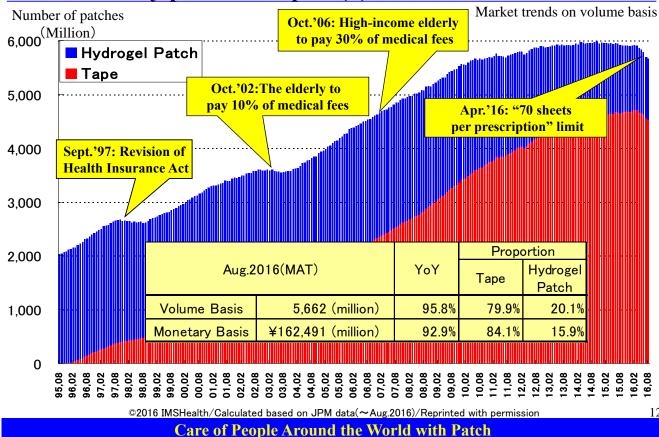
7. Sales results by product (2) - OTC Business -

		al performa FY02/16(Actual performance for FY02/17 (Q2)		
	Total	Japan	Overseas	Total	Japan	Overseas
OTC Business	20,408	12,107	8,301	21,376	13,314	8,062
Salonpas _® products	10,884	4,380	6,503	11,528	5,020	6,508
Salonsip _® products	2,660	1,751	908	2,351	1,788	562
$Air_{{}_{\mathbb{R}}} Salonpas_{{}_{\mathbb{R}}} products$	1,241	871	369	1,181	820	360
Feitas _® products	2,297	2,297	_	2,414	2,414	_
Butenalock _® products	1,290	1,290	-	1,317	1,317	_
Allegra [®] FX	696	696	-	1,097	1,097	_
Others	1,338	819	519	1,485	854	630

11

Care of People Around the World with Patch

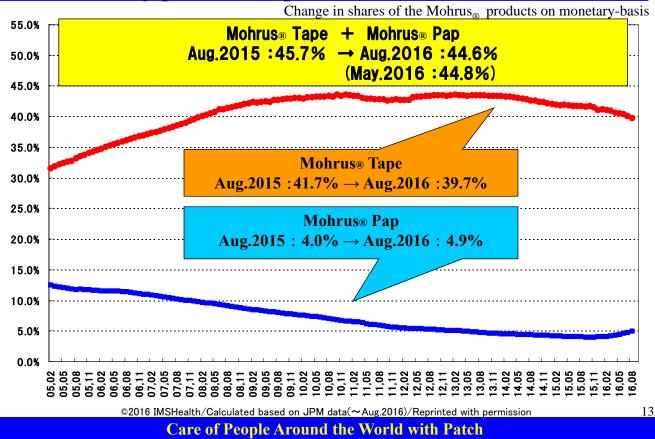
8. Trends of second-generation non-steroidal anti-



disamitsu

Unit:¥ million

8. Trends of second-generation non-steroidal anti-



Alsamitsu

9. R&D Pipeline

	Stage	Theme	Target	Dosage Form	Characteristics	Next Step
1	Filed (ANDA)	HP-1010	USA	Adhesive skin patch	Relief of pain associated with post-herpetic neuralgia	Under consideration
2	Filed (ANDA)	HP-1030	USA	Adhesive skin patch	Alzheimer's disease	No disclosure
3	Filed being prepared	HP-3060	JPN	Adhesive skin patch	Allergic rhinitis	To be filed in FY16
4	Phase3	HP-3000	JPN	Adhesive skin patch	Parkinson's disease	To be filed in FY18
5	Phase 3	HP-3070	USA	Adhesive skin patch	Schizophrenia	To be filed in FY18
6	Phase2/3	HP-3150	JPN	Adhesive skin patch	Cancer pain	Under consideration
7	Phase3 being prepared	ATS	USA	Adhesive skin patch	Attention Deficit Hyperactivity Disorder (ADHD)	Phase3 in FY16
8	Phase3 being prepared	HP-3150	JPN	Adhesive skin patch	Lowback pain	Phase3 in FY17
9	Phase3 being prepared	HP-3000	JPN	Adhesive skin patch	Idiopathic restless legs syndrome	Phase3 in FY18

%Yellow-highlighted parts are changes from the previous announcement made on Jul. 8th, 2016

Aisamitsu

Improving Quality of Life Around the World

Q2 FY02/2017 Results

Oct. 11th, 2016

Hisamitsu Pharmaceutical Co., Inc.

Care of People Around the World with Patch

Alsamitsu

15

Additional data

$Noven \ PL$ - Performance comparison with the previous period -

Unit:\$ the								
	Actual performance for FY02/16 (Q2)	Actual performance for FY02/17 (Q2)	Change	Percentage Change				
Net sales *	130,504	113,123	-17,380	-13.3%				
Noven Women's Health	95,941	93,645	-2,295	-2.4%				
Noven Others	34,563	19,478	-15,084	-43.6%				
CoGS	59,078	47,155	-11,922	-20.2%				
as a % of sales	45.3%	41.7%	_	_				
SG&A costs	69,596	53,566	-16,030	-23.0%				
Sales promotion costs	14,563	7,239	-7,323	-50.3%				
Advertising costs	4,655	112	-4,542	-97.6%				
R&D spending	15,162	17,358	+2,195	+14.5%				
Others	35,215	28,856	-6,359	-18.1%				
Operating profits	1,829	12,401	+10,572	+578.0%				
Nonoperating balance	262	226	-36	-13.8%				
Pretax profits	2,091	12,627	+10,535	+503.7%				
Net profits	1,296	8,839	+7,543	+582.0%				

* Results before consolidated adjustment. 17

Care of People Around the World with Patch

Sales results by product (1)

Rx Business /

Alsamitsu

18

Performance comparison with the previous period

Unit:¥ million

		Change		Percentage Change		
	Total	Japan	Overseas	Total	Japan	Overseas
Rx Business	-8,987	-5,959	-3,028	-14.9%	-13.4%	-18.9%
New products	-191	-191	-	-4.3%	-4.3%	l
Fentos _® Tape	-476	-476	-	-17.1%	-17.1%	-
Norspan _® Tape	+7	+7	-	+0.7%	+0.7%	-
Neoxy _® Tape	+280	+280	-	+59.6%	+59.6%	_
Abstral _®	-4	-4	-	-4.7%	-4.7%	-
Mohrus _® products+Others	-5,741	-5,767	+25	-14.2%	-14.4%	+5.7%
Mohrus _® Tape	-6,174	-6,185	+10	-18.4%	-18.5%	+22.5%
Mohrus _® Pap	+743	+743	-	+25.8%	+25.8%	-
Others	-310	-325	+14	-7.9%	-9.2%	+3.6%
Noven Women's Health	-1,121	-	-1,121	-9.7%	-	-9.7%
Minivelle®	+79	-	+79	+1.5%	-	+1.5%
Vivelle-Dot [®] products	-728	-	-728	-26.1%	-	-26.1%
CombiPatch [®] products	-249	-	-249	-10.0%	-	-10.0%
Brisdelle®	-222	-	-222	-20.9%	-	-20.9%
Noven Others	-1,932	-	-1,932	-48.3%	-	-48.3%
Daytrana®	-1,868	-	-1,868	-50.6%	-	-50.6%
Others	-64	-	-64	-21.0%	-	-21.0%

Aisamitsu

Sales results by product (2)

Performance comparison with the previous period

Unit:¥ million

	Change			Percentage Change		
	Total	Japan	Overseas	Total	Japan	Overseas
OTC Business & Others	+967	+1,206	-239	+4.7%	+10.0%	-2.9%
Salonpas _® products	+644	+639	+4	+5.9%	+14.6%	+0.1%
Salonsip _® products	-309	+36	-345	-11.6%	+2.1%	-38.0%
Air _® Salonpas _® products	-60	-51	-8	-4.8%	-5.9%	-2.4%
Feitas _® products	+117	+117	1	+5.1%	+5.1%	_
Butenalock _® products	+27	+27	1	+2.1%	+2.1%	_
Allegra _® FX	+401	+401	_	+57.7%	+57.7%	_
Others	+146	+35	+110	+10.9%	+4.3%	+21.3%

OTC Business & Others /

19